





- All aluminum die-casting shell with high thermal conductivity and heat dissipation structure design, with a luminous efficiency of up to 160LM/W.
- Gear design is adopted for lamp body sleeve, and the installation angle is adjustable.
- Low energy consumption, using high-efficiency constant current drive, saving 60% energy; Equipped with overcurrent, overvoltage, lightning, and high temperature protection, fully ensuring product life and stable performance.
- Bat wing light distribution to achieve the best uniform lighting and improve the lighting effect.
- Light controller can be installed optionally to facilitate light control and other intelligent control.
- The protection level can reach IP66&IK09.





01

Product Number	GD30-A	GD30-B	GD30-C	GD30-D	GD30-E	GD30-F
Rated Power	30W~120W					
Input Voltage	100~277V AC or 12/24V DC					
LED Brand	LUMILEDS, CREE or SOUL					
Chip Type	SMD3030 or SMD5050					
Led Light Luminous	>130LM/W@SMD3030, >160LM/W@SMD5050					
Driver brand	MW, PHILIPS, INV or SOSEN					
Beam Angle	TYPE II, TYPE III or TYPE V,optional					
Control method	Regulor, 0-10V/PMW/DALI dimming, optional					
Sensor	Nema or ZHAGA, optional					
Power factor	>0.95					
Color rendering index	>70 or >80					
Frequency Range	50/60Hz					
Color Temp	2700~6500K					
Lamp body material	AL Body, PC lens and GLASS cover					
Installation diameter	Φ76mm(default), or φ60mm					
Working Temperature	-40~55°C					
Working Humidity	10~90%					
Life/Warranty	>50,000hrs					
Surge protection	10KV or 20KV					
IP Grade	IP66					
IK Grade	IK10					
Lamp Size(mm)	480x470x550	480x470x590	480x470x590	480x470x590	670x470x110	480x470x293
Installation diameter	Φ76mm(faulted), or φ60mm			ф60mm		
N.W	8.4±0.2KG	8.9±0.2KG	8.7±0.2KG	8.7±0.2KG	8.1±0.2KG	8.2±0.2KG
Certification	CE					
	СВ					
	ENEC/ENEC+					
	RoHS					

02



IK Degree: IK10
The degree of protection of the enclosure against harmful mechanical impact.



IP Degree: IP66
Prevent water spraying, and the water jet aiming at the equipment from any direction shall not cause damage.

The GD30 combines visually stunning fixtures and six different installation styles. The result is Lighting solutions enhance the richness of the lighting installation environment.

Regardless of the configuration, each product in the GD30 series has the same graceful bending fixture Featuring a clean shell and almost seamless installation components.

POLE MOUNTED

Pole mounted lamps have an upward curved side arm installation design. Modern and fashionable design helps GD30 integrate into any environment.





Lighting plays an increasingly important role. A good lighting environment helps residents and visitors feel safe and experience the city more pleasantly even at night.

Urban lighting plays an important role in making cities better and safer. Good lighting helps residents and visitors to feel better and enjoy the city at night also. Thanks to the LED efficient lighting system, energy consumption can be reduced, energy efficiency and sustainability can be achieved.



The overall design of this lamp is based on simple design, and the shape is modern and beautiful.

Outline the outer contour of the whole lamp with simple lines, And integrate into the combination of point, line and surface elements in aesthetics.

The lamp body is made of high-pressure die-casting aluminum, which has strong corrosion resistance;

Can adapt to a variety of optical angles, suitable for different installation environments, three-dimensional and full of layers.



The appearance is more simple, classic and durable, and can be integrated into various environments;

High pressure die-casting aluminum lamp body, with sturdy structure and excellent seismic resistance;

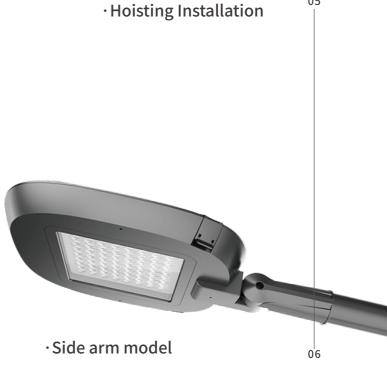
The surface of the lamp is sprayed with outdoor professional plastic powder, which has strong corrosion resistance and durability;

The main light source adopts international brand multi chip packaging LED, which is of high quality, high light efficiency, and long service life.

Multiple optical angles, suitable for different application locations and installation environments.







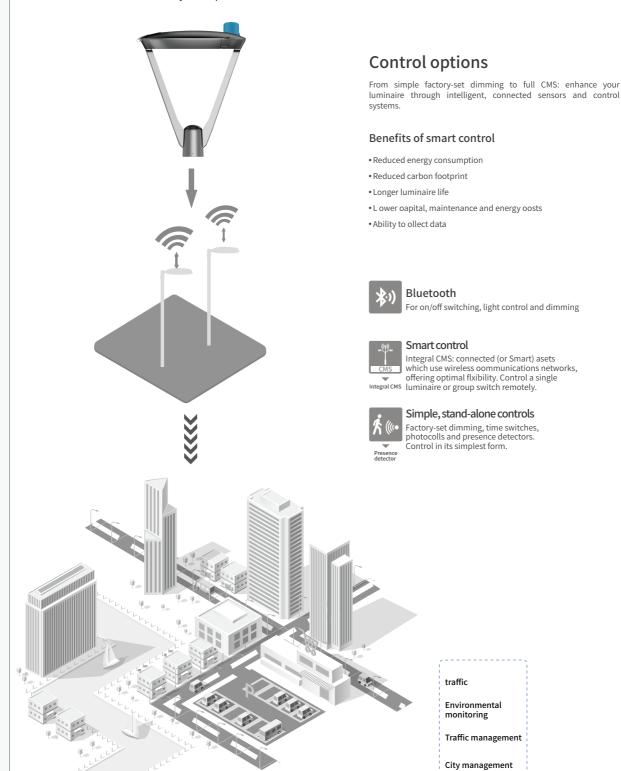
Installation method

The luminaire adopts horizontal and vertical installation, and supports angle adjustment, which can be adjusted according to different lighting environment to meet different lighting needs.



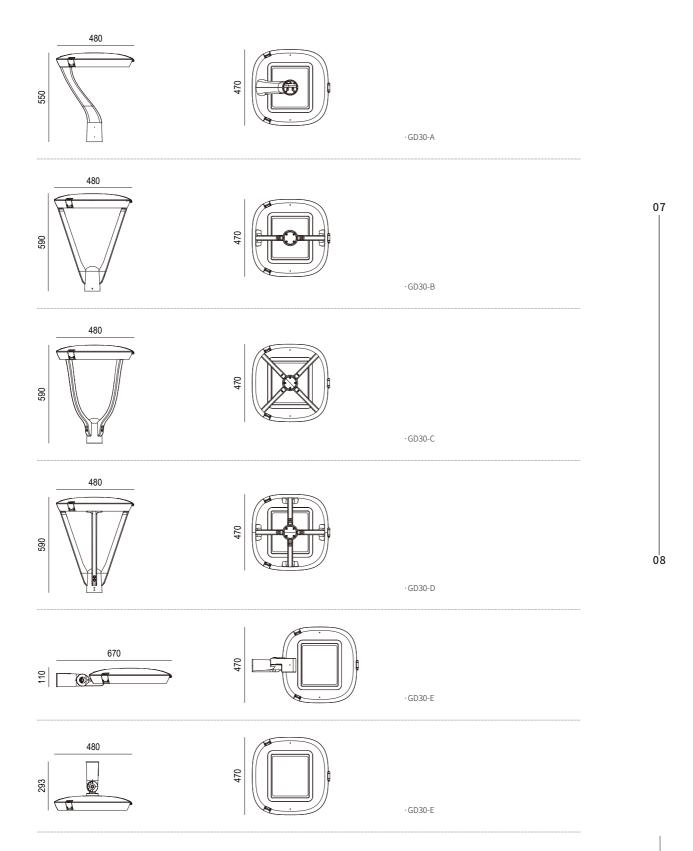
IIntelligent Lighting

The lamps can be equipped with smart components and configured as smart street lamps, integrating transportation, environmental monitoring, energy management, city management and other hardware functions, which can be widely distributed to all corners of the city to help the construction of smart cities.





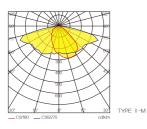
IProduct Size

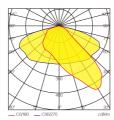




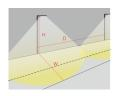


ILight Distribution Display






TYPE II-S




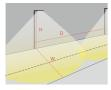
TYPE II -M: This type of light is mainly used for wide sidewalks, entrances to traffic lanes, bicycle lanes or other narrow and narrow lighting applications. The main body of the lamp holder is located on the side of the road, not in the center. The illumination width is roughly 1.75 times the lamp height.

- $H=The \ vertical \ height of the street light pole and the ground W = the width of the irradiated area$
- D = the distance between the street lamp and the street lamp



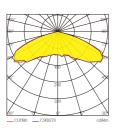


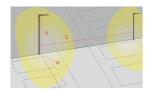




TYPE III-S: Mainly used for highways, driving lanes, parking lots and general square lighting. The main body of the lamp holder is located on the side of the road, and the lighting width is 2.75 times the height of the lamp.

- H=The vertical height of the street light pole and the ground
- W = the width of the irradiated area
 D = the distance between the street lamp and the street lamp





TYPE V: Mainly used for general parking lot lighting and large-scale square lighting. The lighting range is a circle, and the main body of the lamp holder is located in the center of the lighting area.

H=The vertical height of the street light pole and the ground W = the width of the irrediated area D = the distance between the street lamp and the street lamp

09

10







It is suitable for parking lots, parks, residential areas, industrial areas, schools, hospitals, communities and other outdoor lighting places









11

12